
SuperTAP[™] Advanced Development Tool for Intel Architectures For Intel386[™]EX Processor

Highlights

- Industry's most portable, and versatile in-circuit tool:
 - Software development and test
 - Hardware design and debug
 - Integration
 - Manufacturing Test
 - Field Service
- For software development, SuperTAP is better than a monitor or ROM Emulator:
 - Provides communications path between target and host debugger *without* using target resources
 - Provides run control over the execution of code
 - Provides fast code downloads
 - Provides read/write access to registers and memory
 - Provides both hardware and software breakpoints
 Beal time view and control of code
 - Real-time view and control of code execution history
 - Visibility of events (bus cycle and code conditions)
 - Ability to map memory address space
 - Works on stable or unstable systems
 - Ability to revive system after software crash
 - Extensive macro language automates debugging
 - Null target mode allows code development without a target system
- For hardware design and integration, SuperTAP's advanced emulation features fit in a hand-held package:
 - Real-Time emulation to 33 MHz
 - Selectable 3- or 5-volt operation
 - Support for all i386EX modes and memory models
 - 64K frame trace buffer with timestamp
 - Trace pre-qualification, positioning and post-filtering
 - Advanced, GUI State-Machine Event System
 - Non-Stop Emulation (NSE[™]) Trace System
 - Non-Stop Emulation (NSE) Event System
 - Overlay Memory substitution for RAM and ROM
 - Versatile communications include 115KBaud RS232 and High-Speed RS422
 - ONCE[™] mode support
 - Complete i386EX PQFP and TQFP adapter support

Compact and feature-rich, SuperTAP is the best development tool in the industry.



SuperTAP[™]—Price and Performance

In the tradition of CodeTAP[®], SuperTAP was designed with advanced technology to give embedded engineers all the debugging functions they use most, such as software and hardware breakpoints and modification of memory and processor registers.

As Applied's third generation CodeTAP, SuperTAP sets a new standard in emulation, adding high-performance features such as a real-time 64K deep trace buffer (including address, data, processor status, and timestamp), target monitoring, selectable triggering, extended overlay memory and communications—all in an affordable, small-footprint device.

With support for popular compilers and hosts, SuperTAP fits easily into your environment. And thanks to its low cost, you can increase tool availability, boost the whole team's productivity, and reduce time to market.



Applied Microsystems Corporation

For More Information: Call 1-800-426-3925; E-Mail info@amc.com; Browse http://www.amc.com

Patented Emulation Technology

Applied invented CodeTAP emulation technology (U.S. Patent No. 5,228,039) to provide low-cost visibility and control for executing and debugging code.

In the CodeTAP tradition, SuperTAP fits in your pocket and is affordable. However, SuperTAP's extended features compare to traditional highend ICEs and will appeal to software and hardware developers alike.

Behind the tool is a dual processor architecture that guarantees real-time operation, provides fast code downloads and trace uploads. You get the benefit of advanced technology you won't find in look-alike devices.

The bottom line? We think you'll agree—SuperTAP is the best tool in the industry for i386EX debugging.

More Than a Development Tool

SuperTAP offers value that goes beyond the development and debug phases. A complete C macro language lets you automate complex test scripts. SuperTAP's portable size and communications make it quick and easy to use in the field as well as around the office. Clip-on adapters make production line testing go more quickly. And Performance Analysis, using Applied's unique CodeTEST product, provides unsurpassed embedded software testing capabilities.

Non-Stop Emulation (NSE[™])

SuperTAP was designed to support real-time critical applications. SuperTAP offers NSE trace and event subsystems that can be utilized with the target running or paused. SuperTAP also offers fast peek/poke to memory and registers.

NSE[™] Trace Subsystem

A 64K deep x 80-bit wide real-time trace buffer helps you locate bugs by providing a history of microprocessor events. On each bus cycle, SuperTAP captures everything you need to track data movement and program execution flow. Captured information includes address, data, processor status, and timestamp.

SuperTAP's NSE (Non-Stop Emulation) feature means you can upload, view and trigger trace without stopping the target processor. Executed code is displayed in assembly and Csource with symbols or raw bus cycles. The trace buffer includes the capability to search for bus cycles containing any combinationofaddress, data, and processor status information to speed analysis.

Triggering trace is easy: SuperTAP offers pre-, post- and center- triggering capabilities.

Trace information can be prequalified through SuperTAP's Event Subsystem, so you capture only the information you want to see. You can also use built-in Logic State Analysis, which tracks external signals, to qualify events. Timestamp provides accurate event timing, from 25 ns to 8 hours.

Breakpoint Subsystem

Extensive breakpoints work together with the Event System to facilitate code and hardware testing and analysis. You can set breakpoints in your source code symbolically, by specifying function or variable names, or you can just point and click.

You can detect a variety of events using software breakpoints, hardware access breakpoints, and hardware execution breakpoints. Hardware execution breakpoints break immediately before an instruction executes. They prevent false triggering due to prefetching. Unlike software breakpoints, hardware execution breakpoints work in ROM as well as RAM. Hardware access breakpoints can trigger on address, data value, and cycle type. Cycle types include read, write, I/O, DMA, interruptacknowledge, and pre-fetch.

NSE[™] Event Subsystem

The Event system dramatically simplifies debugging of obscure or intermittent problems. Sixteen comparators and four trigger levels let you define complex, nested conditions to qualify breakpoints or trace. Forward and backward branching among trigger levels allows repetitive capture of isolated events in trace. SuperTAP's Event System provides you the ability to define up to eight active bus events at the same time to troubleshoot a complex condition. Two 32-bit event counters provide passcount information for triggers.

Furthermore, SuperTAP's NSE capability allows you to modify your triggers without stopping the target processor. Triggers include address match, address range, data match, data range, and bus cycle (read/write, halt, I/O, interrupt, DMA). Event actions include break emulation, change trigger level, count, assert trigger out, and Trace control.

Overlay Memory Subsystem

For convenient debugging of target PROM and RAM, you can map up to 1 MB of overlay memory to target addresses with an unlimited number of 4K blocks. 4 MB and 8 MB options are available. At full processor speed, overlay requires no wait states. And because overlay memory is based on addresses, it doesn't require chip selects.

Map address space is automatically generated by a .MAP file. Attributes include target read/write, read-only or neither, and overlay read/write or guarded. Guarded memory instantly detects corrupted pointers.

High-Speed Communications

In addition to high-speed RS-232 serial communications, SuperTAP supports high-speed RS-422 serial communications with actual transfer rates up to 7 MByte/min. For example, a 256K file downloads in just two seconds. These significantly shortened download times mean substantial productivity gains.

Hardware Diagnostics

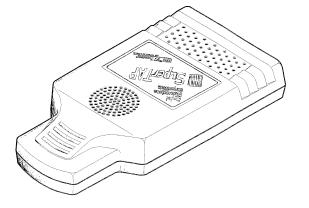
Testing hardware integrity is simplified with stand-alone mode. In this mode, SuperTAP behaves just like a bare processor, eliminating the need to remove and replace chips for testing.

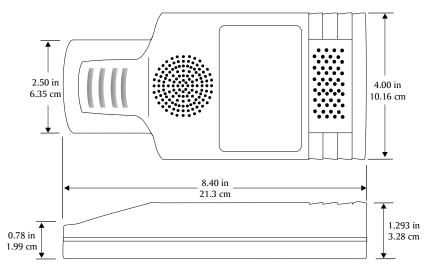
SuperTAP also lets you continue to communicate with and troubleshoot your target under conditions that

cause other tools to crash. A second processor continuously monitors the emulation processor for RESET, HOLD, READY, Vcc, clock, and hung bus cycles. If anything goes wrong, SuperTAP not only will help you recover from the condition, but tell you why it happened.

Performance Analysis

For the most powerful software measurements, team SuperTAP with CodeTEST software verification tools. Combined, SuperTAP and CodeTEST become the ultimate embedded development platform, and are a must for industries requiring proof of compliance to specification such as in aerospace or medical fields. For commercial high volume product





Dimensions of the SuperTAP Advanced Development Tool.



CodeTEST Software Verification Tools bring a new dimension to software test and verification.

development, SuperTAP and CodeTEST can reduce the chance and expense of product recalls.

CodeTEST provides Performance Analysis—including function and task execution times as well as call-pair views—Coverage Analysis, Memory Allocation Analysis and Extended Trace Analysis—all non-sampled, all while the target runs in real time.

For more information about CodeTEST, refer to the CodeTEST data sheet.

Industry Leading Debugger

Applied has partnered with leaders in the industry to ensure your SuperTAP is part of a complete, integrated environment.

SuperTAP comes complete with debugger as well as cross-linker/ locator tools to support the outputs of most leading X86 compilers.

For more information about SuperTAP's debugger, supported host operating systems, and user interface, see the SuperTAP debugger specification sheets.

Applied Microsystems Corporation Direct Sales Offices

Headquarters

Applied Microsystems Corporation 5020 148th Avenue N.E. P.O. Box 97002 Redmond, WA 98073-9702 Tel: 206-882-2000 Toll-Free: 1-800-426-3925 TRT Telex 185196 Fax: 206-883-3049

Eastern Region

Applied Microsystems Corporation of Washington 57 Bedford Street, Suite 203 Lexington, MA 02173

Applied Microsystems Corporation 919H N. Plum Grove Rd. Schaumburg, IL 60173

Western Region

Applied Microsystems Corporation 5020 148th Ave. N.E. Redmond, WA 98052

Applied Microsystems Corporation of Washington 19700 Fairchild, #380 Irvine, CA 92715

Applied Microsystems Corporation of Washington 3375 Scott Blvd., Suite 100 Santa Clara, CA 95054

Applied Microsystems Corporation 15851 Dallas Pkwy, Suite 165 LB-169 Dallas, TX 75248

Europe

Applied Microsystems Corporation Ltd. AMC House, South Street Wendover, Buckinghamshire, HP22 6EF United Kingdom Tel: +44 (0)1296-625462 Fax: +44 (0)1296-623460

France

Applied Microsystems SARL ZA1 de Courtaboeuf 7, Avenue des Andes F-91952 Les Ulis Cedex France Tel: +33-1-64-463000 Fax: +33-1-64-460760

Germany

Applied Microsystems GmbH Stahlgruberring 11a, 81829 Muenchen Germany Tel: +49 (0)89-427-4030 Fax: +49 (0)89-427-40333

Japan

Applied Microsystems Japan, Ltd. Arco Tower 13 F 1-8-1 Shimomeguro, Meguro-ku Tokyo 153 Japan Tel: +81-3-3493-0770 Fax: +81-3-3493-7270

Applied Microsystems Japan, Ltd. Fuchigami Tokyu Bldg. 4-8-6, Minamisemba, Chuo-ku Osaka-shi, Osaka Japan 542 Tel: +81-6-252-5105 Fax: +81-6-252-5132

Distributors and Representatives located worldwide. For the nearest location, call 1-800-426-3925 or (206) 882-2000

921-00808-00 07.96 SuperTAP and CodeTEST are trademarks and CodeTAP is a registered trademark of Applied Microsystems Corporation. All other brand names, product names or trademarks cited herein belong to their respective holders.

This document may contain preliminary information and is subject to change without notice. Applied Microsystems Corporation assumes no responsibility or liability for any use of the information contained herein. Nothing in this document shall operate as an express or implied license or indemnity under the intellectual property rights of Applied Microsystems Corporation or third parties. NO WARRANTIES OF ANY KIND, INCLUDING BUT NOT LIMITED TO THE IMPLIED WARRANTIES OF MERCHANTABILITY OR FITNESS FOR A PARTICULAR PURPOSE, ARE OFFERED IN THIS DOCUMENT. © Applied Microsystems Corporation 1996. All rights reserved.

CAD-UL[®] XDB High Level Language Debugger For the SuperTAP[™] Advanced Development Tool

A Complete, Integrated Toolchain Environment

XDB from CAD-UL offers full support of 16-bit and 32-bit Intel architectures on PC and Sun hosts. Support of CPU protection mechanisms are provided by supplying flat and segmented memory models and subsystems. Asynchronous memory access during emulation provides dynamic control that makes it much easier to debug real-time critical software.

XDB debugger is packaged with the LINK386 linker/locator system which supports allocation of descriptor tables, multitasking models, GATE definitions, absolute linkable and relocatable (loadable) code, and supports standard object formats.

Customized for SuperTAP

All of SuperTAP's features have graphical window displays and easy point-and-click access through the interface including Trace, Event and Breakpoint system and Overlay. XDB is available for 16-bit and 32-bit development and comes complete with locator that provides interoperability for a variety of compilers including

	Organon XDB 🔹 🕈	CAD-UL, Borland, Intel,
	tions <u>E</u> mulator Wi <u>n</u> dows <u>H</u> elp	Microsoft, Metaware,
download start reload exit		Watcom and other
		compilers that generate
	GDT Descriptor Table [1,8]	OMF symbolic format.
GDT [2] DATA SEG Base=\$0000004 GDT [3] CODE SEG base=\$FFFFFF	0 limit=\$00000047 bytes G=1b AVL=0 P=1 DPL=0 attr=UWX 18 limit=\$00000107 bytes G=1b AVL=0 P=1 DPL=0 attr=UWX 10 limit=\$0000005 bytes G=1b AVL=0 P=1 DPL=0 USE16 attr=NRX 0 limit=\$0000005 bytes G=1b AVL=0 P=1 DPL=0 USE16 attr=NRA 0 limit=\$0000005 bytes G=1b AVL=0 P=1 DPL=0 USE16 attr=NRA 0 limit=\$0000059 bytes G=1b AVL=0 P=1 DPL=0 USE16 attr=NRA 0 limit=\$0000059 bytes G=1b AVL=0 P=1 DPL=0 USE16 attr=NRA 0 limit=\$0000059 bytes G=1b AVL=0 P=1 DPL=0 USE16 attr=NRA 0 limit=\$0000059 bytes G=1b AVL=0 P=1 DPL=0 USE16 attr=NRA 0 limit=\$0000059 bytes G=1b AVL=0 P=1 DPL=0 USE16 attr=NRA 0 limit=\$0000059 bytes G=1b AVL=0 P=1 DPL=0 USE16 attr=NRA 0 limit=\$0000059 bytes G=1b AVL=0 P=1 DPL=0 USE16 attr=NRA 0 limit=\$0000059 bytes G=1b AVL=0 P=1 DPL=0 USE16 attr=NRA 0 limit=\$0000059 bytes G=1b AVL=0 P=1 DPL=0 USE16 attr=NRA 0 limit=\$0000059 bytes G=1b AVL=0 P=1 DPL=0 USE16 attr=NRA 0 limit=\$0000059 bytes G=1b AVL=0 P=1 DPL=0 USE16 attr=NRA 0 limit=\$0000059 bytes G=1b AVL=0 P=1 DPL=0 USE16 attr=NRA 0 limit=\$0000059 bytes G=1b AVL=0 P=1 DPL=0 USE16 attr=NRA 0 limit=\$0000059 bytes G=1b AVL=0 P=1 DPL=0 USE16 attr=NRA	SuperTAP facilitiates debugging by providing complete i386EX register information. Field definitions and online help are provided for all registers. Bit modifications are enabled with convenient point and click access.
Organon XDB File Display Bun Debug Language Options Emulator Windows Help Image: Colspan="2">Image: Colspan="2">Image: Colspan="2">Image: Colspan="2">Image: Colspan="2">Image: Colspan="2">Image: Colspan="2">Image: Colspan="2" Image: Colspan="2">Source: [COEMON.C Image: Colspan="2">Source: [COEMON.C		
SuperTAP offers complete C/C++ debugging with high-level, assembly, and bus cycle display options.	65 ** Description: CDEMON main procedure. Description: CDEMON main procedure. 67 ** CDEMON main procedure. 03f800d8 000012e8. CA 03f800d8 000012e8. CA 03f800d8 000012e8. CA 03f800d8 0000 70 ** None. 03f800d8 00000 03f800dc 00000 03f800dc 0000 03f800dc 00000 03f800dc 0000 03f800dc 0000 03f800dc 0000 00002410 0000 00002410 0000 00002410 0000 00002410 0000 00002410 0000 00002410 0000 00002410 0000	Trace [all] total count 82 ▼ ▲ of Trace 1(); /* Initialize Variables LL NEAR FTR CS:18
Trace is 64K deep, recording data values, execution, and timestamp.	78 { 79 inital(); /* Initialize Variables 80 • inital(); /* Single Step HD Loop 81 • ctop(); /* Data Manipulation 83 • run(); /* Run Blinking LEDs continuous 84 return(0);	
Trace is 64K deep, recording data values, execution, and	78 79 80 { inital(); /* Initialize Variables stop(): /* Single Step HD Loop data(); /* Data Manipulation ruu(); /* Run Blinking LEDs continuousl step // * Run Blinking LEDs continuousl return(0); /* Run Blinking LEDs continuousl step // * Context /* * Run Blinking LEDs continuousl step // * Context /* * Run Blinking LEDs continuousl step // * Context /* * Run Blinking LEDs continuousl step // * Context /* * Run Blinking LEDs continuousl step // * Context /* * Run Blinking LEDs continuousl step // * Context /* * Run Blinking LEDs continuousl step // * Context /* * Run Blinking LEDs continuousl step // * Context /* * Run Blinking LEDs continuousl step // * Context /* * Run Blinking LEDs continuousl step // * Context /* * Run Blinking LEDs continuousl step // * * * * * * * * * * * * * * * * * *	

SuperTAP[™] Advanced Development Tool for the Intel386[™]EX CPU with CAD-UL[•] XDB

Microprocessors Supported Intel i386EX CPU (all modes)

Speed

To 33 MHz 3–5 volt operation at any speed

Packages Supported

PQFP (132-pin) clip-on TQFP 144-pin solder-down PQFP 132-pin solder-down

Communications

RS-232C host serial port (115K baud) RS-422 serial interface (7 MByte/min) (Both included in standard configuration)

SuperTAP Debugger and Hosts

CAD-UL XDB Windows 3.11 / Windows 95/ Windows NT / OS/2 compatible OSF-Motif, Sun-OS (All X86 modes & models supported)

Included With Debugger CAD-UL LINK386 linker/locator

Complete Integrated Toolchain

Add CAD-UL IDE Compiler, Assembler, Linker and Libraries for a complete, integrated toolchain Compatible with SSI linker and locator and Phar Lap linc/loc (C support only; sold separately)

Applied Microsystems Corporation

P.O. Box 97002 Redmond, WA 98073-9702 Tel: 206-882-2000 Toll-Free: 1-800-426-3925 TRT Telex 185196 Fax: 206-883-3049 Europe Applied Microsystems Corporation Ltd. AMC House, South Street Wendover, Buckinghamshire, HP22 6EF United Kingdom Tel: +44 (0)1296-625462 Fax: +44 (0)1296-623460 France Applied Microsystems SARL ZA1 de Courtaboeuf 7, Avenue des Andes F-91952 Les Ulis Cedex France Tel: +33-1-64-463000 Fax: +33-1-64-460760 Germany Applied Microsystems GmbH Stahlgruberring 11a, 81829 Muenchen Germany Tel: +49 (0)89-427-4030 Fax: +49 (0)89-427-40333 Japan Applied Microsystems Japan, Ltd. Arco Tower 13 F 1-8-1 Shimomeguro, Meguro-ku Tokyo 153 Japan Tel: +81-3-3493-0770 Fax: +81-3-3493-7270

U.S. and Canada Applied Microsystems Corporation 5020 148th Avenue N.E. *Memory Model Support* Flat, Small, Small ROM, Compact, Large

Macro Language Full C-like expression language

Compilers Supported

CAD-UL C/C++ Compiler CO386 Intel ASM-286/386 Intel PL/M-286/386 Intel iC-286/386 Microsoft C/C++ Borland C/C++ MetaWare High C Watcom C/C++ Other compilers that generate OMF386 symbolic format

Language Support

Assembler C C++ PLM

Performance Analysis Timestamp with scalable resolution

Overlay Memory

1 MB zero wait state to 33 MHz 4 MB, 8 MB optional Unlimited number of 4K blocks Attributes: target or overlay, read/write, read-only or guarded.

Trace Subsystem

Featuring NSE[™] 64K deep X 80-bit wide real-time trace history including 20 address bits, 16 data bits, 4 execution bits, and timestamp Display executed code in assembly and C-source with symbols or raw bus cycles Trigger trace upon events View dynamic trace display without stopping emulation Record DMA cycles Timestamp with from 25 ns to 8 hours

Event and Breakpoint Subsystem

Featuring NSE[™] dynamic triggering Unlimited software execution breakpoints Hardware resources include: 8 hardware execution breakpoints 8 address access breakpoints 7 data access breakpoints Two 32-bit counters Four trigger levels Up to 8 inputs in one level Up to 8 active bus events at one time Triggering: Address match Address range Data match Data range Bus cycle (read, write, halt, I/O, interrupt, DMA) PINSTATE (INT 0-6, TIMERIN, TIMEROUT) **Event** actions **Break emulation** Change trigger level Count Assert trigger out

Target Diagnostics

Monitor target Vcc, RESET, HOLD, and READY Monitor target clock Monitor bus timeout

Trace one cycle/trace on/trace off

Power Requirements

Powered from external supply Input power 115 VAC, 47 Hz–63 Hz or 230 VAC, 47 Hz–63 Hz

Physical Specifications

Dimensions (LHW): $8.4 \times 1.24 \times 4.0^{"}$ (21.43 x 3.17 x 10.16 cm) Ambient humidity: 0–90% noncondensing Operating temperature: 32–104° F (0–40° C)

For more information, call 1-800-426-3925, e-mail info@amc.com, or browse http://www.amc.com

SuperTAP and CodeTEST are trademarks and CodeTAP is a registered trademark of Applied Microsystems Corporation. All other brand names, product names or trademarks cited herein belong to their respective holders.

This document may contain preliminary information and is subject to change without notice. Applied Microsystems Corporation assumes no responsibility or liability for any use of the information contained herein. Nothing in this document shall operate as an express or implied license or indemnity under the intellectual property rights of Applied Microsystems Corporation or third parties. NO WARRANTIES OF ANY KIND, INCLUDING BUT NOT LIMITED TO THE IMPLIED WARRANTIES OF MERCHANTABILITY OR FITNESS FOR A PARTICULAR PURPOSE, ARE OFFERED IN THIS DOCUMENT. © Applied Microsystems Corporation 1996. All rights reserved.

921-00802-00 10.96