


A STATE OF A

System V Enhancements Overview



Sun Microsystems, Inc. • 2550 Garcia Avenue • Mountain View, CA 94043 • 415-960-1300

Part Number: 800-1541-03 Revision: A of 19 September 1986 Sun Workstation® is a registered trademark of Sun Microsystems, Inc. UNIX[™] is a trademark of AT&T Bell Laboratories. NFS[™] is a trademark of Sun Microsystems, Inc.

Copyright © 1986 by Sun Microsystems.

This publication is protected by Federal Copyright Law, with all rights reserved. No part of this publication may be reproduced, stored in a retrieval system, translated, transcribed, or transmitted, in any form, or by any means manual, electric, electronic, electro-magnetic, mechanical, chemical, optical, or otherwise, without prior explicit written permission from Sun Microsystems.

Contents


•

Chapt	er 1 System V Compatibility Package	3
1.1.	Introduction	3
1.2.	A Brief History	3
1.3.	How the Compatibility Tools Work	4
1.4.	Conformance to Base-Level SVID	5
1.5.	Commands in Release 3.2	6
1.6.	System Calls in Release 3.2	7
1.7.	Library Routines in Release 3.2	8
Chapt	ter 2 Library Compatibility Issues	11
2.1.	System Calls	11
2.2.	Library Routines	12
2.3.	Execution Environment	14
Chap	ter 3 System Calls in 4.2 BSD and System V	19
3.1.	Introduction	19
3.2.	Comparison of System Calls	19
3.3.	New System Calls on System V	23
	New System Calls on 4.2 BSD	
3.5.	Conclusion	26
Chap	ter 4 Library Routines in 4.2 BSD and System V	29
4.1.	Introduction	29
4.2.	Comparison of Library Routines	30

Chapter 5 The System V Terminal Driver	. 39
5.1. Introduction	. 39
5.2. Setting the Interrupt Character	. 40
5.3. Read Without Waiting	. 41
5.4. Two-Way Control Flow	. 42
5.5. Full Screen Software	. 44
Chapter 6 File and Record Locking	. 49
6.1. Introduction	. 49
6.2. File and Record Locking on System V	. 49
6.3. File Locking on 4.2 BSD	. 51
6.4. Locking in a Network Environment	. 52
Chapter 7 Tuning IPC System Parameters	. 55
7.1. Introduction	. 55
7.2. Why Reconfigure IPC Parameters?	. 55
7.3. IPC Message Parameters	. 56
MSGPOOL	56
MSGMNB	56
MSGMNI	57
MSGTQL	57
7.4. IPC Semaphore Parameters	57
7.5. IPC Shared Memory Parameters	58


Tables

Table 1-1	Commands in Release 3.2	6
Table 1-2	System Calls in Release 3.2	7
Table 1-3	Library Routines in Release 3.2	8
Table 3-1	Comparison of System Calls	20
Table 4-1	Comparison of Library Routines	30



System V Compatibility Package

System V Compatibility Package		
1.1. Introduction	3	
1.2. A Brief History	3	
1.3. How the Compatibility Tools Work	4	
1.4. Conformance to Base-Level SVID	5	
1.5. Commands in Release 3.2	6	
1.6. System Calls in Release 3.2	7	
1.7. Library Routines in Release 3.2	8	



.

.

System V Compatibility Package

1

	This overview document is intended for both users and programmers who want to learn about System V enhancements in Release 3.2. The chapters on system calls and library routines, and the chapters on System V programming considera- tions, are of interest only to programmers.
1.1. Introduction	Release 3.2 offers Sun users nearly complete System V compatibility. The com- patibility package allows programmers to write software that meets the Base Level of the System V Interface Definition (SVID) in all but a few minor cases, documented below. This release represents the first phase of joint efforts by AT&T and Sun to unify the different versions of UNIX.
	System V and Berkeley UNIX are not radically different, either in the interface they present to the user, or the routines they provide for the programmer. They are derived from UNIX systems written by Ken Thompson and Dennis Ritchie in the mid-seventies, and many features are essentially unchanged since then. Both versions have their merits: because of support by AT&T, System V is well-suited to the commercial marketplace; and because of its advanced features, Berkeley UNIX is well-suited to the technical marketplace. Nonetheless, a converged ver- sion suited to both markets is even better.
	The System V compatibility package permits programmers to write and test software targeted for either System V or Berkeley UNIX. Users who acquire software that runs only on System V can run it by means of the compatibility library. Commands, system calls, and library routines can be drawn concurrently from either the Berkeley or System V set. It's possible to have one window that uses Berkeley UNIX by preference, and another window that runs System V by preference.
1.2. A Brief History	In early 1985, AT&T released the <i>System V Interface Definition</i> (SVID). This was a major step because it made explicit exactly what was standard about System V, and by omission, what was not. In late 1985, Sun and AT&T agreed to work together to converge the two major strands of UNIX into a single system. Sun's Release 3.2 combines System V with Berkeley UNIX. In the second phase of Sun's System V compatibility package, System V programs will be able to make use of SunView and other Sun-enhanced libraries (now this is possible only with BSD programs).



There were seven cases to be considered in the process of convergence:

- 1. Features common to both versions do nothing.
- 2. Features with minor differences do nothing (no difference in typical usage).
- 3. Features where System V is superset of Berkeley UNIX add to regular release.
- 4. Features where Berkeley UNIX is a superset of System V leave it that way.
- 5. Features that exist only in System V put in a compatibility directory.
- 6. Features that exist only in Berkeley UNIX leave it that way.
- 7. Features that cannot coexist resolve on a case-by-case basis.

1.3. How the Compatibility Tools Work System V programs that are upwards compatible with those in Berkeley UNIX have already been added to the regular system directories. For example, /bin/sh is the new improved Bourne shell, and /bin/make has all the System V enhancements.

Programs that existed only on System V have been added to a regular system directories as well. For example, the text manipulation programs cut and paste both reside in /usr/bin.

System V programs that are incompatible with those in Berkeley UNIX reside in the directory /usr/5bin. For example, /usr/5bin/stty has an entirely different set of options from /bin/stty. If you want to use System V programs by preference, simply include /usr/5bin early in your path, as in these lines from the .login or .profile files:

```
(csh) set path = (/usr/5bin /bin /usr/bin /usr/ucb .)
(sh) PATH=/usr/5bin:/bin:/usr/bin:/usr/ucb::
    export PATH
```

The directories /usr/5bin, /usr/5lib, and /usr/5include contain material that can't yet be converged.

Libraries and include files for compiling System V software reside in /usr/5lib and /usr/5include respectively. If you want to compile a program written for System V, don't use /bin/cc but rather /usr/5bin/cc, which will read all the correct include files and load the correct libraries. You may want to make an alias or shell function that invokes the System V compiler, to obviate the need for changing your PATH:

The directories that constitute the System V compatibility package are optional,



requiring 3¹/₂ MB of disk space. The setup program lets you decide whether or not to load these directories. Because of the merging of System V programs and the kernel additions required to support System V libraries, the root filesystem is about ¹/₄ MB larger than for Sun's Release 3.0.

1.4. Conformance to Base-Level SVID
In what ways does Sun's System V compatibility package not meet the requirements specified by the Base Level of the SVID? The package does have important System V features such as record locking, named pipes, shared memory, semaphores, messages, and an emulation of the revised terminal driver. Here are the only known ways in which Sun's Release 3.2 does not conform to the Base Level of the SVID:

- The creat () and open () system calls use the Berkeley semantics to assign files the group of their parent directory. System V assigns files the group of the creating process.
- For security reasons, the chown () system requires root privileges. On System V the owner of a file can give it away. This would make the Berkeley quota mechanism completely unenforceable.
- The utime () system call can't set file time stamps to the current time on NFS-mounted files, and only works on files owned by the caller. System V allows file time stamps to be set by any process with write permission on a file.
- The kill() system call only allows processes to send signals to other processes with the same effective UID. The SVID specifies that a process can send a signal to processes with an effective or real UID that matches the effective or real UID of the sender. Super-user processes can send signals to any other process.
- The mknod() system call cannot be used to create directories, as specified by the SVID; use the mkdir() system call instead.
- The fcntl() system call with the F_SETFL command setting the O_NDELAY flag affects all references to the underlying file. On System V, this fcntl() call affects only file descriptors associated with the same file table entry.

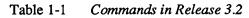
Also, the first phase of the System V compatibility package does not fully support some System V terminal interface specifications:

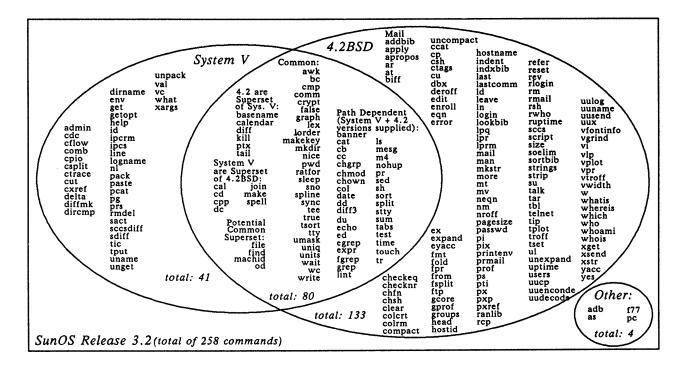
- □ 5-bit and 6-bit characters are not supported.
- □ VMIN is always set to 1 and VTIME is always set to 0.
- □ The initial default erase and kill characters are not # and @ respectively, but rather DEL and CTRL-U.



1.5. Commands in Release 3.2

This table shows the intersection and union of commands in the System V and Berkeley sets.



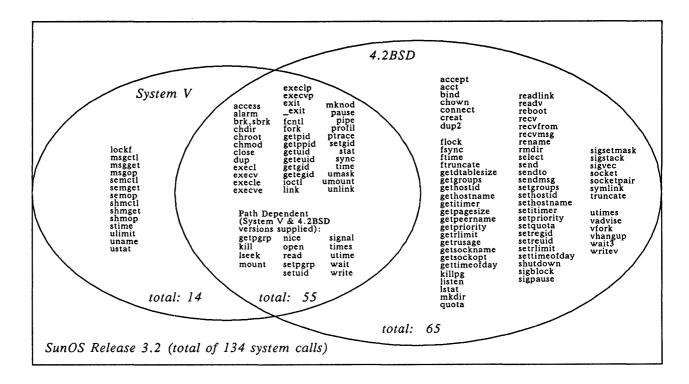




1.6. System Calls in Release 3.2

This table shows the intersection and union of system calls in the System V and Berkeley sets.



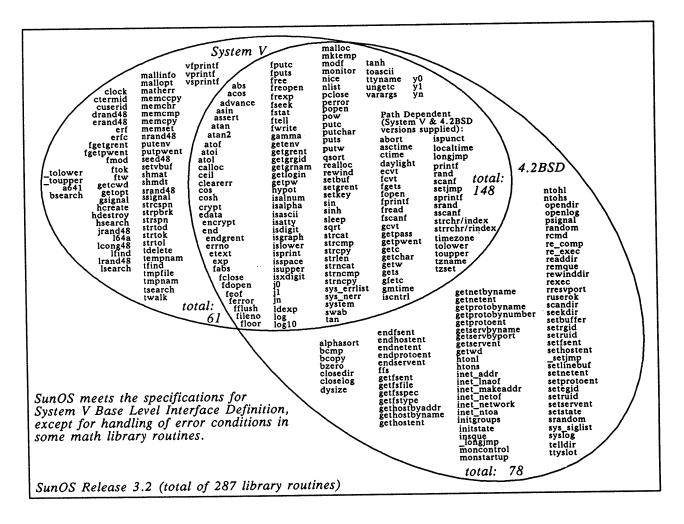




1.7. Library Routines in Release 3.2

This table shows the intersection and union of library routines in the System V and Berkeley sets.








Library Compatibility Issues

Library Compatibility Issues	11
2.1. System Calls	11
2.2. Library Routines	12
2.3. Execution Environment	14



·

2

Library Compatibility Issues

	This chapter describes differences between the System V and Berkeley UNIX programming environments in Release 3.2. Programmers who wish to write software that works in either environment will be interested in the material here.
	When using System V compatibility libraries, programmers may use Berkeley library routines as long as names don't conflict with any System V routines. This means that System V environment programs can use sockets and other Berkeley features, even when they are linked using the System V library.
2.1. System Calls	The following list describes differences in Release 3.2 between the System V and Berkeley system calls.
	<pre>getpgrp() and setpgrp(). There is currently no way to get the Berkeley behavior of getpgrp() or setpgrp() using the same code in both environ- ments. The undocumented routines _getpgrp() and _setpgrp() in the System V library provide Berkeley functionality, but those routines are not in the Berkeley library. There is a proposal before the IEEE P1003.1 committee for a job control facility that provides getpgrp2() and setpgrp2() calls to pro- vide the Berkeley functionality. If the Berkeley getpgrp() and setpgrp() functionality is required, we can provide these routines in both libraries.</pre>
	open (). In the Berkeley environment, opening a file with the O_NDELAY bit set in the open mode does not leave the file descriptor returned, nor the object referred to by that file descriptor, in non-blocking mode. In the System V environment it does.
	read(). In the Berkeley environment, a read() on a file descriptor or from an object in no-delay mode will return -1 and set errno to EWOULDBLOCK if no data are available. In the System V environment, the read() will return a count of 0, which is indistinguishable from end-of-file. The P1003.1 standard has a separate "non-blocking" mode that acts like the Berkeley no-delay mode, except that it sets errno to EAGAIN, not EWOULDBLOCK, if no data are avail- able.
	write(). As with read(), the two environments differ in how a write() in no-delay mode indicates that there is no buffer space available to store the data to be written.



2.2. Library Routines The following list describes differences in Release 3.2 between the System V and Berkeley library routines.

toupper() and tolower(). In the Berkeley environment, they are macros
that do not check that their argument is in the domain of the function in question.
In the System V environment, they are functions that do check, and
_toupper() and _tolower() are the names of the macros. Using
toupper() and tolower() in either environment as if they were the Berkeley versions is safe but inefficient in the System V environment.

assert(). In the Berkeley environment, _assert() is an (undocumented) synonym for assert(). This is not the case in the System V environment. (This is probably not a concern, since assert() is a macro and the version to be used is selected when the library routine is compiled, not when the library is linked with the C library.)

timezone(). In the Berkeley environment, this routine returns the name of the time zone associated with a particular offset from GMT and an indication of whether daylight savings time is in effect or not. This is done in a different fashion in the System V environment, and there is no way to do this in a way that works in both environments.

fopen(). In the Berkeley environment, opening a file using fopen() with an append argument ("a" or "a+") causes the file pointer to be placed at the end of the file when it is opened, but performs no other special functions. In the System V environment, the file descriptor for the stream returned has the forced append flag O_APPEND set, so that *all* subsequent writes to that stream will be forced to append to the file. It is as if an fseek(stream, OL, 2); were to be performed before every write.

fread(). In the Berkeley environment, if the standard output or error output is line-buffered, fread() will write out any buffered data for that stream before reading from the standard input, whether the standard input is line-buffered or not. In the System V environment, if input is read from *any* line-buffered stream, all data for *all* line-buffered streams is written out before the input is read. This is not done if the stream being read from is not line-buffered.

scanf(). Note: the Berkeley behavior, in all the cases below, can be considered buggy. Future releases of Sun may be changed to match the System V behavior.

- 1. In the Berkeley environment, scanf() considers space, tab, and newline to be the only whitespace characters; in the System V environment, it also considers formfeed and vertical-tab to be whitespace.
- 2. In the Berkeley environment, if a match against ordinary characters in the format string (that is, not against a format specification) gets an end-of-file, scanf() returns EOF, regardless of whether any matches against a format specification have occurred or not. In the System V environment, it returns the number of matches that have already occurred.
- 3. In the Berkeley environment, if a match against a format specification fails, scanf() doggedly continues matching subsequent fields until it runs out of



input or out of format string. In the System V environment, it quits immediately, leaving the stream pointer positioned to the character that failed to match, and returning the number of successful matches.

4. In the Berkeley environment, scanf() considers a string consisting only of a decimal point to match a %f, %e, or %g specification, and returns the value 0.0 for that field. In the System V environment, scanf() does not consider this to be a match.

getpass(). In the Berkeley environment, if getpass() can't open /dev/tty, it reads from the standard input. In the System V environment it returns an error.

nice(). In the Berkeley environment, nice() returns either 0 for success, or -1 for failure, and permits the priority to be put into the range -20 to 20. In the System V environment, nice() returns either the new value of the priority for success, or -1 for failure, and does not permit the priority to be outside the range -20 to 19.

sprintf(). In the Berkeley environment, sprintf() returns a pointer to the string which was its first argument. In the System V environment, it returns the number of characters placed into that string (not counting the terminating null character).

rand(). In the Berkeley environment, rand() returns a value in the range 0 to $2^{31} - 1$. In the System V environment, on the other hand, it returns a value in the range 0 to $2^{15} - 1$.

Standard I/O Buffering. In the Berkeley environment, if the streams stdout or stderr refer to a terminal, they are line-buffered. All other streams are fully buffered. In the System V environment, *any* stream that refers to a terminal is line-buffered.

setuid(). In the Berkeley environment, setuid() sets both the real and effective user ID to the given argument, if this is permitted. In the System V environment, if the current process has an effective user ID of super-user, both the real and effective user ID are set; otherwise, just the effective user ID is set. In this case, the effective user ID can be repeatedly switched between the real user ID and the user ID that the process had when it last did an exec(); this permits a setuid program to switch between its real user ID and the user ID to which it was setuid. The setreuid() call can be used to perform this function in the same way in both environments (including switching).

signal(). In the Berkeley environment, if you catch a signal with signal (), the signal action is not changed when the signal handler is entered, but the signal is blocked while in the signal handler. Also, any reads on terminals and other slow devices will, if interrupted, be re-entered as long as no data has been transferred. In the System V environment, the signal action will be reset to SIG_DFL when the signal handler is entered, and the signal is *not* blocked. There is a possible race condition here; the sigvec() call can be used to establish race-free condition handling in the same way in both environments. Reads on slow devices will return -1 and set errno to EINTR if interrupted.



sleep(). In the Berkeley environment, signals other than SIGALRM cause that signal's action to take place, but will not break out of the sleep(). In the System V environment, they will break out of the sleep(), and sleep() will return the amount of time remaining before it finishes.

times (). In the Berkeley environment, times () returns either 0 for success, or -1 for failure. In the System V environment, it returns either the number of 60ths of a second since some point in the past for success, or -1 for failure; the point in the past does not change unless the machine is rebooted.

ttyslot(). In the Berkeley environment, ttyslot() returns 0 if it cannot find the slot in /etc/utmp for the terminal. In the System V environment, it returns -1.

Return from main (). A C program's main () routine that falls off the end with no explicit exit () exits with a status of 0 in the Berkeley environment. In the System V environment, it returns a random exit status.

2.3. Execution Environment There are several programs that do not function the same way in the Berkeley and System V environments. If you plan to execute a specific system command (as opposed to executing a command string supplied by the user), you should consider either hard-coding the path (so that a particular version is used) or setting the PATH environment variable before running the command. The former would cause problems if the command were to move later. The latter, in addition to ensuring that the version from the Berkeley environment, rather than the System V environment, is run, also ensures that a version that the user has in a private bin directory is not run. The latter is the recommended approach, and can be accomplished by doing:

```
char *path_val, *save_path, *malloc();
path_val = getenv("PATH");
if (path_val != NULL) {
    save_path = malloc((unsigned)(strlen(path_val) + 6));
    (void)strcpy(save_path, "PATH=");
    (void)strcat(save_path, path_val);
    putenv("PATH=/usr/ucb:/bin:/usr/bin");
}
/*
 * run the program
 */
if (path_val != NULL) {
    putenv(save_path); /* restore previous value of PATH */
}
```

Any shell scripts should also set PATH to a standard value (again, the recommended path is /usr/ucb:/bin:/usr/bin), but without exporting it. That way, any interactive shells invoked by that script will have the proper PATH. This can be done in the Bourne shell by saying

PATH=/usr/ucb:/bin:/usr/bin




without also saying: export PATH. Both of these changes are actually a good idea under any circumstances, as they prevent private commands with the same name as the official command from being run. It would be painful, for example, if a user had a special editor interactive editor command named sed in his private bin directory.



.

System Calls in 4.2 BSD and System V $% \left({{{\rm{S}}} \right)^2} \right)$

System Calls in 4.2 BSD and System V		
3.1. Introduction	19	
3.2. Comparison of System Calls	19	
3.3. New System Calls on System V	23	
3.4. New System Calls on 4.2 BSD	24	
3.5. Conclusion	26	



3

System Calls in 4.2 BSD and System V

3.1. Introduction	This chapter compares system calls in System V to those in 4.2 BSD. It is intended as background information for programmers. If you are already familiar with the two strains of UNIX, or if you are not a programmer, skip this chapter.
	In universities, Berkeley UNIX predominates over System V. There are historic, economic, and technical reasons for this. Back when AT&T was prohibited from selling computer systems, they could not legally support UNIX as a product. Because talented people at Berkeley cared about it, and because DARPA chose UNIX as their standard operating system, the University of California took over the development, and in a weird way the support, of UNIX. UC Berkeley never performed normal support functions such as consulting, but they did act as a clearing-house for bug reports and enhancements. Berkeley Software Distribu- tions (BSD) require a Version 7 license from AT&T (the VAX requires a 32V license, which is similar). This license used to cost only \$200 for educational institutions. When AT&T came out with System III and System V, they lowered the license fee for commercial organizations, but raised it to \$800 for educational institutions. Berkeley UNIX continued to be based on Version 7, so that it would be more affordable for universities. Corporations can purchase less expensive System V licenses, and still obtain Berkeley UNIX.
3.2. Comparison of System Calls	The table on the following pages compares the system calls available on System V and 4.2 BSD. The remainder of this chapter describes, and in some cases justifies, extensions made to these two releases.



Comparison of System Calls			
Version 7	System V	4.2 BSD	description
		accept()	accept a connection on a socket
access()	access()	access()	test file accessibility
acct()	acct()	acct()	turn process accounting on or off
alarm()	alarm()		schedule an alarm signal for a process
		bind()	bind a name to a socket
brk()	brk()	brk()	allocate memory by setting data segment size
chdir()	chdir()	chdir()	change the current working directory
chmod()	chmod()	chmod()	change file access protection mode
		fchmod()	ditto, given file descriptor
chown()	chown()	chown()	change file owner and group assignment
		fchown()	ditto, given file descriptor
chroot()	chroot()	chroot()	change the root directory for path name searches
close()	close()	close()	close a file descriptor
		connect()	initiate a connection on a socket
creat()	creat()	creat()	create a new file or overwrite an existing file
dup()	dup()	dup()	duplicate an open file descriptor
dup2()		dup2()	duplicate a specific open file descriptor
exec()	exec()	exec()	execute a file
exit()	exit()	exit()	terminate a process
	fcntl()	fcntl()	control open file descriptors
		flock()	apply or remove an advisory lock on an open file
fork()	fork()	fork()	create a new process
		fsync()	synchronize file's in-core state with that on disk
fstat()	fstat()	fstat()	locate file status information by file descriptor
getuid()	getuid()	getuid()	get real user identity
geteuid()	geteuid()	geteuid()	get effective user identity
getgid()	getgid()	getgid()	get real group identity
getegid()	getegid()	getegid()	get effective group identity
		getgroups()	get group access list
		gethostid()	get unique identifier of current host
		gethostname()	get name of current host
		<pre>sethostname()</pre>	set name of current host
		getitimer()	get value of interval timer
		<pre>setitimer()</pre>	set value of interval timer
		getpagesize()	get system page size
		getpeername()	get name of connected peer
	getpgrp()	getpgrp()	get process group ID
getpid()	getpid()	getpid()	obtain process ID of the current process
	getppid()	getppid()	obtain process ID of the parent process
		getpriority()	get program scheduling priority
		setpriority()	set program scheduling priority
		getrlimit()	get limit on system resource consumption
		setrlimit()	set limit on system resource consumption
		getrusage()	get information about resource usage
		getsockname()	get socket name

Table 3-1Comparison of System Calls



Comparison of System Calls			
Version 7	System V	4.2 BSD	description
		getsockopt()	get options on sockets
		setsockopt()	set options on sockets
		<pre>gettimeofday()</pre>	get date and time
		<pre>settimeofday()</pre>	set date and time
ioctl()	ioctl()	ioctl()	perform device control maintenance functions
kill()	kill()	kill()	send a signal to a process or a group of processes
		killpg()	send a signal to a process group
link()	link()	link()	create a new link to a file
		listen()	listen for connections on a socket
lock()			lock a process in primary memory
lseek()	lseek()	lseek()	reposition random read/write pointer
		mkdir()	make a directory file
mknod()	mknod()	mknod()	make a directory, ordinary file, or special file
		mmap()	map pages of memory onto a file
mount()	mount()	mount()	mount a removable file system for use
mpx()			create and manipulate multiplexed files
	msgctl()		maintain a message queue access control structure
	msgget()		create message queue, ID, and access control structure
	msgrcv()		retrieve a message from a message queue
	msgsnd()		add a message to a message queue
nice()	nice()		change process priority
open()	open()	open()	open a file descriptor
pause()	pause()		suspend a process until receiving a signal
phys()			allow a process to access physical addresses
pipe()	pipe()	pipe()	create an interprocess data stream
pkon()			establish packet protocol
pkoff()			turn off packet driver
	plock()	:	lock and unlock program segments in memory
<pre>profil()</pre>	profil()	profil()	turn profiling on or off
ptrace()	ptrace()	ptrace()	process tracing for breakpoint debugging
		quota()	manipulate disk quotas
read()	read()	read()	read from a file
		readv()	read from a file into vector of buffers
		readlink()	read value of a symbolic link
		reboot()	reboot system or halt processor
		recv()	receive a message from a socket
		rename()	change the name of a file
		rmdir()	remove a directory file
sbrk()	sbrk()	sbrk()	allocate memory by increasing data segment size
		select()	synchronous I/O multiplexing
		send()	send a message from a socket
	semctl()		maintain a semaphore access control structure
	semget()		create semaphores, semaphore ID, with access control
	semop()		perform array of semaphore maintenance operations
	• ···	setgroups()	set group access list



Comparison of System Calls						
Version 7	System V	4.2 BSD	description			
setuid()	setuid()	setruid()	set real and effective user ID			
		setuid()	set effective user ID			
setgid()	setgid()	setrgid()	set real and effective group ID			
		setgid()	set effective group ID			
	setpgrp()	setpgrp()	set process group ID			
		setquota()	enable and disable quota on file system			
	shmat()		attach shared memory segment to calling process			
	shmctl()		maintain shared memory access control structure			
	shmdt()		detach shared memory segment from calling process			
	shmget()		create shared memory ID and access control structure			
		shutdown()	shut down part of full-duplex socket			
signal()	signal()		specify action to perform upon receipt of a signal			
		sigblock()	block signals			
		sigpause()	release blocked signals and wait for interrupt			
		<pre>sigsetmask()</pre>	set current signal mask			
		<pre>sigstack()</pre>	set and get signal stack context			
		sigvec()	establish signal vectors			
		socket()	create an endpoint for communication			
		<pre>socketpair()</pre>	create a pair of connected sockets			
stat()	stat()	stat()	locate file status information by file name			
		lstat()	ditto, for symbolic link			
stime()	stime()		set system time			
		swapon()	add a swap device for interleaved paging			
		symlink()	make a symbolic link to a file			
sync()	sync()	sync()	update the super-block			
syscall()	syscall()		indirect system call			
tell()		tell()	return seek position in file			
time()	time()		obtain the current system time			
ftime()			fill in structure with system time			
times()	times()	times()	obtain a process' time accounting data			
		truncate()	truncate a file to a specified length			
	ulimit()		establish a process' file size and data segment limits			
umask()	umask()	umask()	set default access mode for file creation			
umount()	umount()	umount()	remove a file system from use			
	uname()		obtain system name, release, version, machine ID			
unlink()	unlink()	unlink()	remove a directory entry for a link			
	ustat()		obtain mounted file system status			
utime()	utime()	utimes()	set file update and access time fields			
		<pre>vadvise()</pre>	give advice to the paging system			
		vfork()	span new process in virtual memory			
wait()	wait()	wait()	wait for a process to signal or terminate			
		wait3()	non-blocking wait			
write()	write()	write()	write to a file			
		writev()	write to a file from vector of buffers			

 Table 3-1
 Comparison of System Calls—Continued



3.3. New System Calls on System V

What follows is an brief overview of system calls on System V.

The ulimit () system call allows a process to establish a maximum file size for itself and for any child processes. A subsequent write() system call returns an error status when it would increase a file's size beyond the maximum. This is a cheap form of resource limit or quota facility.

The ustat() system call obtains information about mounted filesystems. This information includes the total number of free blocks and free inodes, as well as filesystem and disk pack names.

The uname () system call allows programs to obtain the network node name, UNIX system release and version number, and a hardware identification string. This is similar in function to the gethostname () system call on 4.2 BSD.

Processes can lock text segments, data segments, or both, into memory. Process segments are immune to swapping when locked using the plock () system call. Process locking is useful for real-time applications.

The fcntl() system call allows programs to obtain new file descriptors, and retrieve or set status information for open files. It is such a useful facility that it was picked up on 4.2 BSD.

The concept of process group was added in System III, and also by Berkeley. Each process has a process group identity associated with it. The process group identity is really the process identity of an ancestor that invoked the setpgrp() system call. The ancestor is the group leader. The group identity is inherited when new processes are created, and like tty groups, process groups establish commonality for sending signals.

System V includes first-in-first-out (FIFO) files, which are also called named pipes. This allows processes to open this special file, using it for communication just like a pipe, but between possibly unrelated processes. FIFO files are created using the mknod() system call.

The System V shared-memory facility provides common areas in memory for sharing data between processes. Facilities are also provided to control access to shared memory, and to synchronize updating by multiple processes. Shared memory is useful for database applications, among other things.

The System V semaphore facility provides a process synchronization mechanism, which can be used to schedule processes that modify shared system resources. Resources are locked for updating by one process at a time, and update ordering is supported.

The System V message queue facility provides another form of inter-process communication. Messages are a convenient way for unrelated processes to share data. Since only the message is shared, processes can remain independent of each other's internal data structures. The message queue facility is used to establish one or more queues for inter-process communication. Messages are placed on specific queues for subsequent retrieval. A control data structure is included to allow restricted access to individual message queues.



Many internal performance improvements were included in System V, some inspired by Berkeley UNIX. File system block sizes were doubled to implement a 1K filesystem. A physical I/O buffer facility, and a larger buffer pool are available. Improved system table search algorithms, faster fork() and open() system calls, C compiler improvements, and faster versions of C library I/O routines all contributed to system performance gains. However, the 4.2 BSD fast filesystem is significantly faster than the System V 1K filesystem in many applications.

3.4. New System Calls on 4.2 BSD
The networking enhancements in 4.2 BSD were one reason for its success. The Berkeley inter-process communication (IPC) facilities have already gained wide acceptance. Here are the system calls that relate to networking: accept(), bind(), connect(), getpeername(), getsockname(), getsockopt(), setsockopt(), listen(), recv(), select(), send(), shutdown(), socket(), and socketpair(). Sockets and IPC facilities are discussed in the "IPC Primer" chapter of the manual, Networking on the Sun Workstation.

The fchmod() and fchown() system calls are like the traditional chmod() and chown() system calls, except they work with file descriptors instead of file names.

The flock () system call performs advisory file locking. Because it does not deal with record locking, it is inferior to, and should be replaced by, lockf() in the System V Interface Definition (SVID).

The fsync() system call is like sync(), except it writes a single file's buffer, rather than all system buffers, to disk. It is useful for database work.

On Berkeley UNIX, it is possible to be a member of more than one group at a time, which makes the group mechanism more useful than on System V. The getgroups() system call yields the group access list for a process, while setgroups() changes the group access list.

Like the uname() system call on System V, gethostname() retrieves the name of the host machine, while sethostname() changes its name. This is particularly valuable in a network environment.

The getitimer() and setitimer() system calls provide user access to interval timing. This is useful for program measurement and instrumentation. No good facility for this exists on System V, although times() provides a rough approximation.

The nice() system call was replaced by setpriority(), which provides finer control over scheduling. Previously it was impossible to ask for a process' priority, but this is now possible with getpriority().

Limits can be set on system resources such as file size, data size, stack size, coredump size, and memory usage. These limits can be obtained with getrlimit() and changed with setrlimit(). The system's resource usage can also be queried with getrusage().



The system clock keeps time in thousandths of a second, rather than in sixtieths of a second. This was an attempt to make timing more accurate, but given the current state of hardware, it is an idea whose time hasn't come yet. The clock can be queried with gettimeofday(), and set with settimeofday(). Library routines provide backward compatibility with the old time() system call.

On 4.2 BSD, filenames are no longer limited to 14 characters, because of a new filesystem and directory format. The new systems calls mkdir() and rmdir() provide atomic means to create and remove directories. Files can be moved with the rename() system call. It is also possible to truncate files to a specified length with truncate().

The mmap() system call is an attempt to provide shared memory by mapping virtual memory into a file. Unfortunately it is incompletely implemented.

Unlike System V, 4.2 BSD provides disk quotas, which are valuable for heavily used filesystems. The setquota() system call enables and disables quotas for a filesystem, while quota() allows these quotas to be altered.

Symbolic links are like hard links except they can cross filesystems. They are created with symlink(), manipulated with readlink(), and queried with lstat(). Symbolic links are useful for networking, because they can span not only filesystems, but machine boundaries as well.

It is possible to set just the real user or group ID with setruid() and setrgid(), or just the effective user or group ID with seteuid() and setegid(). Of course, both may still be set with setuid() and setgid(). All these library routines are based on the system calls setreuid() and setregid().

The designers of 4.2 BSD felt that the old signal mechanism was broken, because signals could interrupt previous signals, sometimes causing dangerous race conditions.[†] Signal delivery on 4.2 BSD resembles the model of hardware interrupts: the signal is blocked from further occurrence, the current process context is saved, and a new one is built. A process may specify a signal handler with sigvec(), or specify that a signal be blocked, or restore a default action on receipt of signal. Signals are sent to a process with kill(), or to an entire process group with killpg(). Signals can be blocked for a section of code with sigblock(), and restored with sigsetmask(). In blocked conditions, programs can wait for a signal with sigpause(). Layered signal handlers can be built with sigstack(). Fortunately, the old signal() facility is implemented as a library routine, so old programs don't need to be modified (although signal behavior is incompatible).

Since 4.2 systems have virtual memory, the vfork() system call is provided to prevent unnecessary copying on forks, and the vadvise() call is available to influence paging behavior. However, the System V fork() is fater than the 4.2 vfork() and doesn't have a problem with children modifying parents' address space.

[†] Interestingly, IBM expropriated the Berkeley signal facility for their implementation of System V.




3.5. Conclusion Both Berkeley UNIX and System V contain many new system calls, some of which may gain wider acceptance in the long run. To achieve maximum portability, application programmers should avoid any system calls not available on both major versions of UNIX. System programmers, on the other hand, may require non-standard facilities to get the job done. Look before you leap.



Library Routines in 4.2 BSD and System V

Library Routines in 4.2 BSD and System V	2
4.1. Introduction	2

4.2. Comparison of Library Routines



Library Routines in 4.2 BSD and System V

How can a piece of code that is an order of magnitude too large be considered reliable? There is that much more that must be understood in order to make changes. Library functions ... are one way to reduce the apparent complexity of a program; they help to keep program size manageable, and they let you build on the work of others, instead of starting from scratch each time.

Kernighan and Plauger, The Elements of Programming Style

4.1. Introduction

Anyone who peruses old UNIX code is shocked by the sheer number of instances where programmers obviously have coded their own functions in preference to using common library routines. Especially prevalent are private string-handling routines, analagous to strcpy() and strcmp(). One reason for this is that many programs were written before such library routines became available. Another is that the UNIX system continues to grow, making it difficult to keep up with all the new library functions that appear. To counter this trend, here is a comparison of library routines available on Version 7, System V, and 4.2BSD.

Years from now, we will look back on today's software with a jaundiced eye. No doubt, we will be surprised to see custom binary search algorithms, tree management routines, and record locking schemes, despite the existence of perfectly good library routines for these purposes. In particular, the *System V Interface Definition* (SVID) includes specifications for each of these functions.

There are good reasons to use library routines in preference to "rolling your own". First, programs are easier to understand and maintain when other programmers are already familiar with – and can trust – calls to library routines. Second, library routines are often faster than hand-coded functions because of library optimizations. Sun, for example, delivers improved versions of mal-loc() and the Standard I/O Library. Third, library routines are maintained by other people, and changes can be coordinated with those made to other parts of the system. Finally, library routines are documented, and get improved. Private versions of functions tend to be undocumented and hidden in specific programs, waiting to surprise users when new releases are installed.



4.2. Comparison of Library Routines As is evident from the table below, System V has the most library routines, with 4.2BSD placing a distant second. More than half of the System V additions were actually part of System III, but they are credited to System V here. The curses package and the termcap library routines are listed as one-line items.

The C compilers on System V and 4.2BSD (almost identical versions of the Portable C Compiler) have been improved since Version 7. Both compilers support enumeration data types, non-unique structure member names, and the void data type (for functions not returning a value). Long program identifiers are supported in 4.2, but were not added to System V until release 2. Both System V and 4.2BSD offer profiled function libraries as an aid for software performance analysis.

Table 4-1	Comparison	of Library	Routines
-----------	------------	------------	----------

	Comparison of Library Routines				
routine	V7	SV	4.2	description	
a641()		x		convert base 64 ASCII string to long integer	
abort()	х	х	x	create a program fault	
asctime()	х	x	x	convert a time zone data structure to string format	
atof()	х	х	х	convert character string to floating point	
atoi()	х	х	х	convert character string to integer	
atol()	х	х	х	convert character string to long integer	
bcmp()			х	compare a byte array	
bcopy()			х	copy a byte array	
bzero()			х	zero a byte array	
bsearch()		х		binary table search routine	
calloc()	х	х	х	allocate an initialized array space	
clock()		х		obtain process CPU time	
crypt()	х	х	х	encrypt a password using setkey and encrypt functions	
ctime()	х	х	х	convert datlpe and time to string format	
ecvt()	х	х	х	convert floating point to string format	
encrypt()	х	х	х	encrypt a key using the DES algorithm	
endgrent()	х	х	х	end group file processing	
endpwent()	х	х	х	end password file processing	
endutent()		х		end processing of the accounting file	
fcvt()	х	х	х	convert floating point to Fortan F string format	
free()	х	х	х	free an allocated storage block	
frexp()	х	х	х	split a number into mantissa and exponent	
ftok()		х		construct access key for IPC using messages or semaphores	
ftw()		х		descend directory hierarchy applying a function everywhere	
gcvt()	х	х	х	convert floating point to Fortan F or E string format	
getcwd()		х		obtain the current directory name in string format	
getenv()	х	х	х	obtain values for process environment variables	
getgrent()	х	х	х	read group file entries sequentially	
getgrgid()	х	х	х	read group file entries by group ID	
getgrnam()	х	х	х	read group file entries by group name	
getlogin()	х	х	х	obtain a pointer to a user login name entry	
getopt()		х		obtain command lne options	



Comparison of Library Routines				
routine	V7	SV	4.2	description
getpass()	х	х	х	read a password from a terminal without echoing
getpw()	х	х	x	obtain a user name from a user ID
getpwent()	х	х	х	read password file entries sequentially
getpwnam()	х	х	х	read password file entries by group name
getpwuid()	х	х	х	read password file entries by group ID
getutent()		х		read accounting file entries sequentially
getutid()		х		search an accounting file by type
getutline()		х		search an accounting file by device
gmtime()	х	х	х	obtain a time data structure containing the GMT time
gsignal()		х		send a signal to a process or a group of processes
hcreate()		х		create a hash-table
hdistroy()		х		remove a hash-table
hsearch()		х		search for an entry in a hash-table
initgroups()			х	initialize group access list
irand48()		х		return double precision random numbers from 0.0 to 1.0
isalnum()	x	х	х	test for alphanumeric character
isalpha()	x	х	х	test for alphabetic character
isascii()	х	х	х	test for ASCII character
isatty()	х	х	х	test whether a file is associated with a terminal
iscntrl()	х	х	х	test for control character
isdigit()	х	х	х	test for digit character
isgraph()		х		test for printable character excluding spaces
islower()	х	x	х	test for lower case character
isprint()	x	x	x	test for printable character
ispunct()	х	x	х	test for punctuation character
isspace()	х	x	x	test for white space character
isupper()	x	X	x	test for upper case character
isxdigit()		x		test for hexadecimal format data
jrand48()		x		return long integer random numbers from -2^{31} to 2^{31}
krand48()		x		return double precision random numbers from 0.0 to 1.0
13tol()	x	x	x	convert from 3 byte integers to long integers
164a()		x		convert long integer to base 64 ASCII string
ldexp()	x	x	х	combine mantissa and exponent
localtime()	x	x	x	obtain a time data structure adjusted for local time
longjmp()	x	x	x	restore stack environment information
lrand48()		x		return long integer random numbers from 0 to 2^31
lsearch()		x		linear table search and update routine
lto13()	x	x	x	convert from long integers to 3 byte integers
malloc()	x	x	x	allocate a storage block
memccpy()		x		copy memory stopping after a specified character
memchr()		x		search memory for characters
memcmp()		x		compare memory locations lexicographically
memcpy()		x		copy memory to memory
memset()		x		initialize memory to a constant value
mktemp()	x	x	x	make a unique file name using a template
	4 h	<u> </u>		mane a surdeo mo namo asung a combine

 Table 4-1
 Comparison of Library Routines—Continued



Comparison of Library Routines				
routine	V7	SV	4.2	description
modf()	x	x	x	split mantissa into integer and fraction
monitor()	х	х	х	prepare execution profile for a program
mrand48()		х		return long integer random numbers from -2^{31} to 2^{31}
nlist()	х	х	х	get entries from an executable file's symbol table
nrand48()		х		return long integer random numbers from 0 to 2 ³¹
perror()	х	х	х	produce error messages using standard output
pkopen()	х			packet driver simulator
putpwent()		х		write a password file entry
pututline()		х		write accounting file entries
qsort()	х	Х	х	quicker sort algorithm
rand()	х	х	х	obtain successive pseudo random numbers range (0,32767)
random()			х	better random number generator than rand()
realloc()	х	х	х	change the size of a storage block
setgrent()	х	х	x	reposition to the start of the group file
setjmp()	х	х	х	save stack environment information
setkey()	х	х	х	initialize a key for use in encryption
setpwent()	х	х	х	reposition to the start of the password file
setutent()		x		reposition to the start of an accounting file
sleep()	х	x	х	suspend process execution for an interval of time
srand()	х	х	х	reset random number generator at a random starting point
swab()	х	х	х	exchange adjacent bytes
tdelete()		х		remove a binary tree node
timezone()	х		х	get the name of the timezone
toascii()		х		convert integer values to ASCII
tolower()	х	х	х	translate characters to lower case (function in System V)
toupper()	х	х	х	translate characters to upper case (function in System V)
_tolower()		х		macro version of the tolower function
_toupper()		х		macro version of the toupper function
tsearch()		х		create and search a binary tree
ttyname()	х	х	х	obtain the file name of a terminal in string format
ttyslot()	х	х	х	locate the accounting file entry for a terminal user
twalk()		х		traverse (walk) through nodes of a binary tree
tzset()		x		set time zone variables using an environment variable
utmpnane()		X		specify the accounting file to be examined
string functions				
index()	х		х	search for occurrence of character
rindex()	х		х	search backwards for occurrence of character
strcat()	х	х	х	concatenate two full strings
strchr()		х		search for occurrence of character: index ()
strcmp()	х	х	х	lexical comparison of two full strings
strcpy()	х	х	х	copy a string into a second string
strlen()	х	х	х	obtain the length of a string
strncat()	х	х	х	append up to <i>n</i> characters to a string
strncmp()	х	х	х	lexical comparison of no more than <i>n</i> characters
strncpy()	Х	x	x	copy <i>n</i> characters of a string

 Table 4-1
 Comparison of Library Routines— Continued



Comparison of Library Routines				
routine	V7	SV	4.2	description
strnspn()		x		obtain length of 1st string not matching characters of 2nd string
strpbrk()		х		search for a member of a set of characters
strrchr()		х		search backwards for occurrence of character: rindex()
strspn()		х		obtain length of 1st string matching characters of 2nd string
strtok()		х		search a string one token at a time
standard I/O				
clearerr()	x	x	x	reset error, end of file indicators
ctermid()		х		obtain the file name for a terminal
cuserid()		х		obtain the login name of user as a string
exit()	х	х	х	terminate process after cleaning up
fclose()	х	х	х	close a data stream
fdopen()	х	х	х	connect a data stream to an open file
feof()	х	х	х	test for an end of file condition
ferror()	х	x	х	test for error conditions
fflush()	х	х	х	flush a data stream without closing it
fgetc()	х	х	х	read a character from an input data stream
fgets()	х	х	х	read a string, but no more than <i>n</i> characters
fileno()	х	x	х	obtain the file descriptor for a data stream
fopen()	х	х	х	open a data stream
fprintf()	х	х	х	place output in a named output stream
fputc()	х	х	х	write a character on a data stream
fputs()	х	x	x	write a string onto an output stream
fread()	х	x	x	read buffered input from a data stream
freopen()	х	x	х	redirect output of an open data stream
fscanf()	х	х	х	scan input data from a named input stream
fseek()	х	х	x	reposition random read/write pointer
ftell()	х	х	х	determine current positio in a data stream
fwrite()	х	х	x	write buffered output to a data stream
getc()	х	х	х	read a character (macro version of fgetc)
getchar()	х	х	х	read a character from the standard input (macro)
gets()	х	x	х	read a string up to a newline
getw()	х	х	x	read a word from an input stream
pclose()	х	х	x	close an interprocess data stream
popen()	х	х	х	open an interprocess data stream
printf()	х	х	х	place output in the standard output
putc()	х	х	х	write a character (macro version of fputc)
putchar()	х	х	х	write a character to the standard output (macro)
puts()	х	х	х	write a string and append a newline
putw()	x	x	x	write a word on an output stream
rewind()	x	x	x	reposition to the beginning of a data stream
<pre>scanf()</pre>	x	x	x	scan input data from the standard input
setbuf()	x	x	x	assign a buffer to a data stream
<pre>sprintf()</pre>	x	x	x	place output in a character stream
sscanf()	x	x	x	scan input data from a character string
ssignal()	л	x	л	specify action to perform upon receipt of a signal
3319Hat ()		<u> </u>		specify action to perform upon receipt of a signal

 Table 4-1
 Comparison of Library Routines— Continued



Comparison of Library Routines				
routine	V7	SV	4.2	description
system()	x	x	x	issue a shell command
tempnam()		х		obtain file name for temporary file in any directory
tmpfile()		х		create a temporary file
tmpnam()		х		obtain file name for temporary file in /tmp
ungetc()	х	х	x	put a character back into the input data stream
math library				
hypot()	x	x	x	Euclidean distance
acos()	х	х	х	arccosine function
asin()	х	х	х	arcsine function
ceil()	х	х	х	ceiling function
log10()	x	х	х	common logarithm
cos()	х	х	х	cosine function
exp()	х	х	х	exponential
floor()	х	х	х	floor function
cosh()	х	х	х	hyperbolic cosine function
sinh()	х	х	х	hyperbolic sine function
tanh()	х	х	х	hyperbolic tangent function
fabs()	х	х	х	floating point absolute value
abs()	х	х	х	integer absolute value
matherr()		х		math library error handling function
log()	х	х	х	natural logarithm function
pow()	x	x	х	raise a value to a given power
sin()	x	х	х	sine function
sqrt()	x	x	х	square root
tan()	х	x	х	tangent function
gamma()		x	х	log gamma function
fmod()		X		remainder function - modulo
erfc()		x		complementary error function: $1 - erf(x)$
erf()		X		error function: $erf(x)$
atan()	х	x	х	arctangent function
atan2()	x	X	X	arctangent function
j[01n]()	x	x	x	Bessel functions of the first kind
y[01n]()	х	x	х	Bessel functions of the second kind
miscellaneous				
arc()	x	x	x	draw arc given the center and end points
assert()	х	х	x	debugging macro for embedding diagnostic code
circle()	х	x	х	draw circle given center and radius
closepl()	х	х	x	close a plotting device, writing buffered output
cont()	х	х	х	draw line between current position and second point
curses		x	x	cursor addressing and screen updating library
dbm	х		x	database management subroutines
directory		х	x	directory operations
erase()	х	x	x	clear the plotting area
label()	x	x	x	supply labels for plotting
()	λ	<u> </u>	<u> </u>	

 Table 4-1
 Comparison of Library Routines— Continued



Comparison of Library Routines				
routine	V7	SV	4.2	description
line()	x	х	х	connect two data points with a line
linemod()	х	х	х	specify style for connecting lines
logname()		х		obtain the login name of a user
move()	х	х	х	reposition the cursor
mp	х		х	multiple precision integer arithmetic library
openpl()	х	х	х	prepare plotting device to receive data
<pre>point()</pre>	х	х	х	plot a data point
compile()		х		compile a regular expression
step()		х		match regular expression anywhere in string
advance()		х		match regular expression at beginning of string
re_comp()			х	compile a regular expression
re_exec()			х	execute regular expression for a pattern match
space()	х	х	х	define the perimeter of a plotting space
termlib		х	x	terminal-independent operation library
varargs			х	variable argument list
networking				
byteorder			x	convert values between host and network byte order
gethostent()			х	get network host entry
getnetent()			х	get network entry
getprotoent()			х	get protocol entry
getservent()			х	get service entry
inet_addr()			х	Internet address manipulation
rcmd()			х	return stream to remote command (superuser)
rexec()			х	return stream to remote command

 Table 4-1
 Comparison of Library Routines—Continued




.

· · · · ·

The System V Terminal Driver

The System V Terminal Driver			
5.1. Introduction	39		
5.2. Setting the Interrupt Character	40		
5.3. Read Without Waiting	41		
5.4. Two-Way Control Flow	42		
5.5. Full Screen Software	44		



.

5

The System V Terminal Driver

5.1. Introduction

The terminal driver for System V is completely incompatible with the Version 7 terminal driver, and hence with the 4.2 BSD terminal driver. This chapter gives some tips for programmers who want to know the differences between these terminal drivers.

The System V terminal driver provides the following advantages over the "old" Version 7 and the "new" Berkeley terminal drivers:

- □ Input modes, output modes, control modes, and local modes, can all be controlled separately. However, different input and output baud rates are not supported.
- □ The programming interface is more elegant. Naming is more consistent, and everything is together in one structure. On 4.2 BSD there are three separate structures!
- □ The command set is orthogonal. You can, for example, send and receive 8 bit wide data, without having to resort to RAW mode.[†]

It is only fair to mention that Berkeley's "new" terminal driver has a much better user interface than the System V terminal driver. Here are some advantages of the Berkeley interface:

- □ Line erase (or kill) and word erase using <u>CTRL-W</u> remove characters as they are erased. On System V, only character erase does this. There is no word erase in System V.
- Control characters are displayed as printable characters when they are typed, which helps naive users to identify typing errors. Erasing of tabs and control characters is done properly. On System V, column alignment is not attempted.
- □ The new terminal driver gives the user access to job control facilities, so that processes may be suspended with <u>CTRL-Z</u>, placed in the background, or brought back into the foreground.
- □ Separate input/output baud rates are theoretically possible, although it usually doesn't work in practice, because of device limitations.

[†] On 4.3 BSD this can be done by using the new PASS8 bit.



From a programming standpoint, the System V terminal driver is easier to work with, but from a user's standpoint, the Berkeley interface is greatly superior.

The rest of this chapter contains pairs of programs that show how to perform several common operations on the terminal interface. Compile the first program in a pair with /bin/cc, and the second program with /usr/5bin/cc. The Version 7 (and 4.2 BSD) header file for terminal control, sgtty.h, is replaced on System V by termio.h. The System V header file fcntl.h gives definitions for controlling open files; 4.2 BSD provides the same facilities and include file, but earlier Berkeley UNIX systems did not.

In the programs below, the Berkeley features were tested with /bin/cc, and the System V features with /usr/5bin/cc.

5.2. Setting the Interrupt Character
Over noisy transmission lines, the DEL character (which was the default interrupt character before 4.2 BSD) looks too much like a string of ones (line closed). If you work over phone lines during a storm, for example, you may find your work getting interrupted by transmission errors, which generate extraneous DEL characters. One solution is to change your interrupt character to something else, such as control-C. That's what the following program does. Of course, this could also be accomplished with the stty command, but that's too easy. First the program for 4.2 BSD:

```
#include <sgtty.h>
main() /* set interrupt to control-C */
{
    struct tchars ctls;
    ioctl(0, TIOCGETC, &ctls);
    ctls.t_intrc = 003; /* should use argv[1] */
    ioctl(0, TIOCSETC, &ctls);
}
```

Now the program for System V:

```
#include <sgtty.h>
main() /* set interrupt to control-C */
{
    struct termio term;
    ioctl(0, TCGETA, &term);
    term.c_cc[VINTR] = 003;    /* should use argv[1] */
    ioctl(0, TCSETA, &term);
}
```

There was no way to reset your interrupt character from the shell on vanilla Version 7 systems. On Berkeley UNIX, the tchars structure contains the actual interrupt character, along with the quit signal, the start and stop characters, and the end-of-file character. On System V, these characters (with the exception of start and stop) are part of an array in the termio structure. This arrangement is



more elegant than having two structures, sgttyb and tchars. However, System V provides no way to reset the stop (S) and start (Q) characters.

5.3. Read Without Waiting 5.3. Read Without Waiting When writing interactive software, and packet-based communications packages, it is often necessary to perform a read to look for input, returning immediately if there is nothing to be read. On System V, this is called read-no-delay. On 4.2 BSD, there is a special ioctl call that tells how many characters are waiting in the input queue. The following program sleeps two seconds, reads a line without hanging if there's nothing to read, and prints what has been typed before exiting. First the version for 4.2 BSD:

```
#include <stdio.h>
#include <sqtty.h>
#include <fcntl.h>
                    /* read from terminal with no delay */
main(argc, argv)
int argc;
char *argv[];
{
    char buf[BUFSIZ];
    long n = 0;
    int fd;
    puts("You have 2 seconds to type a line:");
    sleep(2);
    fd = open("/dev/tty", 0 RDONLY);
    ioctl(fd, FIONREAD, &n);
    if (n == 0)
        puts("You didn't type anything.");
    else {
        read(fd, buf, sizeof(buf));
        printf("You typed: %s", buf);
    }
}
```

Now the version for System V:



```
#include <stdio.h>
#include <termio.h>
#include <fcntl.h>
main(argc, argv)
                   /* read from terminal with no delay */
int argc;
char *argv[];
· {
    char buf[BUFSIZ];
    long n = 0;  /* so on v7 sure to read nothing */
    int fd;
   puts("You have 2 seconds to type a line:");
    sleep(2);
    fd = open("/dev/tty", O RDONLY);
    fcntl(fd, F SETFL, O NDELAY);
   n = (long)read(fd, buf, sizeof(buf));
    if (n == 0)
        puts("You didn't type anything.");
    else
        printf("You typed: %s", buf);
}
```

On 4.2 BSD, you call ioctl (FIONREAD) to check if there are characters waiting to be read; if there are, you read them. On System V, you call fcntl (O_NDELAY) to specify that further reads should be done without waiting. This can also be accomplished from the open () call. Vanilla Version 7 systems provide no features for doing non-blocking reads, so on such systems, the above program will always say, "You didn't type anything" (if it compiles at all).

5.4. Two-Way Control Flow
The following program causes the terminal driver to send a control-S when its buffer is half full, and a control-Q when it is ready to receive data again. The terminal driver does not normally do control flow. This is helpful when you are uploading data from a microcomputer onto a UNIX system. Unless two-way control flow is enabled, data will probably be lost when buffers overflow. You can set this mode from the shell simply by typing stty tandem on 4.2 BSD, or stty ixoff on System V. However, for writing file transfer software, it would be best to set this mode from within a C program, for the sake of efficiency. First the program for 4.2 BSD:



```
#include <stdio.h>
#include <sgtty.h>
                   /* enable 2way XON/XOFF control flow */
main(argc, argv)
int argc;
char *argv[];
{
    struct sgttyb term;
    if (argc == 1) {
        fprintf(stderr, "Usage: %s [on|off]\n", argv[0]);
        exit(1);
    }
    if (strcmp(argv[1], "on") == 0) {
        ioctl(0, TIOCGETP, &term);
        term.sg flags |= TANDEM;
        ioctl(0, TIOCSETP, &term);
    }
    if (strcmp(argv[1], "off") == 0) {
        ioctl(0, TIOCGETP, &term);
        term.sg flags &= ~TANDEM;
        ioctl(0, TIOCSETP, &term);
    }
}
```

Now the program for System V.

```
#include <stdio.h>
#include <termio.h>
main(argc, argv)
                   /* enable 2way XON/XOFF control flow */
int argc;
char *argv[];
ſ
    struct termio term;
    if (argc == 1) {
        fprintf(stderr, "Usage: %s [on|off]\n", argv[0]);
        exit(1);
    }
    if (strcmp(argv[1], "on") == 0) {
        ioctl(0, TCGETA, &term);
        term.c iflag |= IXOFF;
        ioctl(0, TCSETA, &term);
    }
    if (strcmp(argv[1], "off") == 0) {
        ioctl(0, TCGETA, &term);
        term.c_iflag &= ~IXOFF;
        ioctl(0, TCSETA, &term);
    }
}
```

On Version 7, the terminal control structure was called sgttyb; on System V it



is called termio. Most of the differences here are matters of name only. What used to be called TANDEM is now called IXOFF. The Version 7 field sg_flags was separated for System V into c_iflag for input, and c_oflag for output. The arguments to ioctl are now TCGETA and TCSETA rather than TIOCGETP and TIOCSETP. Note that we could have used gtty and stty instead of the ioctl calls for 4.2 BSD; however, gtty and stty are considered obsolete.

5.5. Full Screen Software When writing screen-oriented software such as editors, database forms editors, and visual games, it's best to use a terminal control state somewhere between cooked and raw mode. This half-baked mode is sometimes called "rare" mode. On Version 7 and all BSD systems, you set CBREAK mode. On System V, you disable canonical input processing.

The following program sets the terminal line to rare mode, after saving the original state. It then calls a function that would ordinarily handle the screen. In this example, however, it just executes the stty command, to show the terminal line settings. Finally, it resets the terminal to its original state, and exits. The screen function would normally be filled in with code to handle screen input and output. Note that for most programming applications, however, it would be better to use curses, if this package is available at your site. First the program for 4.2 BSD:

```
#include <stdio.h>
#include <sgtty.h>
main(argc, argv)
                    /* set tty to rare for screen work */
int argc;
char *argv[];
ł
    struct sgttyb tty, save;
    ioctl(0, TIOCGETP, &save);
    ioctl(0, TIOCGETP, &tty);
    tty.sg flags |= CBREAK;
    tty.sg flags &= ~(ECHO|XTABS|CRMOD);
    ioctl(0, TIOCSETP, &tty);
    screen();
    ioctl(0, TIOCSETP, &save);
    exit(0);
}
screen()
                /* handle screen-oriented functions */
{
                         /* just test for now */
    system("stty");
}
```

Now the program for System V:



```
#include <stdio.h>
#include <termio.h>
                   /* set tty to rare for screen work */
main(argc, argv)
int argc;
char *argv[];
{
    struct termio tty, save;
    ioctl(0, TCGETA, &save);
    ioctl(0, TCGETA, &tty);
    tty.c iflag &= ~ICRNL;
    tty.c oflag &= ~(TAB3|ONLCR);
    tty.c lflag &= ~(ECHO|ICANON);
    ioctl(0, TCSETA, &tty);
    screen();
    ioctl(0, TCSETA, &save);
    exit(0);
}
                /* handle screen-oriented functions */
screen()
{
                         /* just test for now */
    system("stty");
}
```

On System V, you turn off the input mapping of carriage return to newline by doing a bitwise and of the one's complement of ICRNL into the input flags. You turn off the output mapping of tab to spaces, and the output mapping of carriage return to newline, by doing likewise with TAB3 and OCRNL, into the output flags. Finally, you turn off local echoing and canonical input processing by doing the same thing with ECHO and ICANON, into the local flags.


On Version 7 and all BSD systems, input and output modes are together, so turning off CRMOD accomplishes the same thing as turning off ICRNL and OCRNL. Echoing is turned off by twiddling the bit for ECHO, and the mapping of tab to spaces is turned off by using XTABS (which is a slightly better name for this than TAB3 on System V). On the other hand, CBREAK has to be turned on, so you should bitwise or it into the tty flags.



.

File and Record Locking

File and Record Locking		
6.1. Introduction	49	
6.2. File and Record Locking on System V	49	
6.3. File Locking on 4.2 BSD	51	
6.4. Locking in a Network Environment	52	



6

File and Record Locking

6.1. Introduction

Locking prevents multiple processes from modifying a file at the same time. File locking works on an entire file, while record locking works on a region of a file; actually file locking is an extreme case of record locking. Records can be locked either against reading or writing. Generally read locks are shared (allowing other processes to read the record), while write locks are exclusive (allowing no other processes to read or write the record). Locks can be blocking or non-blocking – that is, they can wait until the record is no longer locked, or they can return immediately with an error.

Locks may be advisory, in which case the cooperation of all processes is required, or mandatory, so that no process can violate the lock. Mandatory locks pose serious security problems: for example, what would happen if /etc/passwd were locked against reading? Sun's locking scheme is advisory rather than mandatory.

The most primitive locking method is to create a temporary file that acts as a lock. This is inelegant, inefficient, and insecure. Without inter-process communication (IPC), the best alternative is to create a lock device driver, which must be configured into the kernel. With the IPC facilities of 4.2 BSD, locking could be done with sockets. With the IPC facilities of System V, locking can be done quite easily with semaphores. Neither is necessary, because release 3.2 includes the standard file and record locking facilities from the *System V Inter-face Definition* (SVID).

6.2. File and Record Locking on System V
In the spring of 1981, John Bass published a paper in the Usenix newsletter ;login:, detailing the interface and implementation of a locking() system call for file and record locking. His proposal called for mandatory locks. About a year later, /usr/group published a standard including the lockf() system call, with the same parameters and locking modes. The difference was that the /usr/group standard allowed for both mandatory and advisory locks. Advisory locks may be circumvented by programs not using lockf(), while mandatory locks cannot. Only files with the setgid bit set are subject to mandatory locking under this standard.

> Mandatory locks are probably not necessary. Both OS/360 and VAX/VMS have survived for years with advisory locks only. Many large databases, including airline reservation systems, have been implemented on these operating systems. Furthermore, mandatory locks are a potential security problem. Some user



program could lock /etc/passwd (if it had the setgid bit set) and then go to sleep, causing the entire protection subsystem to hang.

The lockf() system call allows a process to lock sections of a file. Other processes that attempt to lock that section will either return an error value, or block until the section becomes unlocked. All locks on a file are removed when the file is closed, and all locks for a process are removed when the process terminates. The call looks like this:

```
lockf(fd, mode, length)
int fd, mode;
long length;
```

The file descriptor fd must come from a successful open(), creat(), pipe(), or dup() system call. The mode may be F_LOCK to lock a region for exclusive use, F_TEST to test for other locks, F_TLOCK to both test and lock, and F_ULOCK to unlock a region. Actually F_TLOCK is a non-blocking lock: if a region is locked, it returns an error, rather than sleeping. The third parameter length is the number of bytes to lock, specified from the current position in the file. This can of course be changed with the lseek() system call. Negative values indicate how far back to lock, from the current position. Locking past end of file protects against appending. If locked regions overlap, they are combined into a single region.

The potential for deadlock occurs if a process controlling a locked resource gets put to sleep by accessing another process's locked resource. Thus, calls to lockf() scan for a deadlock before sleeping on a locked resource. An error is returned if sleeping on a locked resource would cause a deadlock. Sleeping on a resource is interrupted by any signal. Thus, the alarm() system call can be used to provide a timeout facility if necessary.

Record locking for a simple ISAM database is relatively straightforward: lock the data, and lock the index pointer for the data. But in a B-tree database, record locking is much harder. Modifying a record may require shuffling the leaves of the tree. The safest and easiest thing is to lock the entire B-tree, but this may not be acceptable in highly sophisticated applications.

Originally, System V had no file or record locking features. However, the SVID finally included the /usr/group locking standard, with advisory locks only. Mandatory locking will be included in future specifications. The programming usage is the same as in the /usr/group standard, as are the modes F_LOCK , F_TEST , F_TLOCK , and F_ULOCK .

The most interesting part of the AT&T specification is that locking can be controlled with the fcntl() system call. This affords a distinction between read locks and write locks, something not present in the /usr/group standard.

Locks may also be established with the F_SETLK or F_SETLKW command to fcntl(); the distinction is that F_SETLKW blocks (or waits), whereas F_SETLK is non-blocking. Either command takes the arguments F_RDLCK and F_WRLCK to lock, and F_UNLCK to unlock. A read lock using F_RDLCK prevents other processes from write-locking the protected area. More than one



read lock may exist for a given region at any given time. The file descriptor in question must have been opened with read access. A write lock with F_WRLCK prevents any process from read-locking or write-locking the protected area. Only one write lock may exist for a given segment of a file at any time. The file descriptor in question must have been opened with write access.

In a production database system, it is best to place a read lock on a record during browsing. If the record gets modified, the read lock can be upgraded to a write lock (if no other read locks exist), the record quickly updated, and the write lock removed. The system must arbitrate race conditions, as when two processes are both waiting for a write lock.

6.3. File Locking on 4.2 BSD
The first major release to include file locking was 4.2 BSD with the flock () system call, which allows processes to place advisory locks on files. Since advisory locks are not enforced by the operating system, flock() is useful primarily for cooperating processes that have already agreed upon a locking protocol. When a process attempts to lock a file already locked by another process, flock() blocks until the first process releases the lock. If called with the LOCK_NB (noblock) option, however, flock() returns the error EWOULD-BLOCK when a file is already locked, instead of blocking. Both exclusive and shared locks are available. At any one time, a file may have only one exclusive lock, but multiple shared locks are permitted. This call establishes an exclusive lock, and will block until the lock in effect is released:

```
if (flock(fd, LOCK_EX) < 0)
    perror("fatal error: flock");</pre>
```

This call establishes a shared lock. It will block if the file has an exclusive lock, but not if there are multiple shared locks:

```
if (flock(fd, LOCK_SH) < 0)
    perror("fatal error: flock");</pre>
```

This call establishes an exclusive, non-blocking lock. It can be used when it is acceptable to try again later, rather then waiting until a lock is released:

```
if (flock(fd, LOCK_EX|LOCK_NB) < 0)
    perror("try again later: flock");</pre>
```

This call releases any of the above locks:

(void)flock(fd, LOCK_UN);

In all the examples above, the file descriptor fd is obtained from a system call such as open(). The flock() system call returns -1 if the file descriptor is invalid, or if it does not refer to a file.



Some Berkeley UNIX commands that establish locks are tip (when writing a log of the call), dump (when recording information about incremental dumps), and some versions of mail (for locking the spool file during mail browsing).


The main problem with the flock() facility is that it lacks record locking. Database applications could perform record locking by using a socket-based lock manager, but this would be slow compared to record locking done by the kernel. Another problem with flock() is that its semantics fail to generalize to a networked environment.

6.4. Locking in a Network Environment In order for lockf() to work on remote-mounted filesystems, the network lock daemon rpc.lock has to be running on the NFS server machine. See *lockd*(8c) for details.



Tuning IPC System Parameters

Tuning IPC System Parameters	55
7.1. Introduction	55
7.2. Why Reconfigure IPC Parameters?	55
7.3. IPC Message Parameters	56
MSGPOOL	56
MSGMNB	56
MSGMNI	57
MSGTQL	57
7.4. IPC Semaphore Parameters	57
7.5. IPC Shared Memory Parameters	58



Tuning IPC System Parameters

7

7.1.	Introduction	The System V Inter-Process Communications (IPC) extensions to UNIX are now implemented in the Sun UNIX operating system. These IPC extensions provide mechanisms for message passing, semaphores, and shared memory.
		Data structures that describe and control various IPC functions are allocated in the Sun UNIX kernel at system initialization and remain resident in memory as long as the operating system is running. The size of these structures is deter- mined by a variety of tunable parameters in the system configuration file. Some IPC parameters also exist to control and limit the resources dynamically allo- cated by IPC subsystems.
		This document describes these parameters and gives some guidelines for tuning them. Before attempting to modify any of these parameters, you should be thoroughly familiar with the capabilities provided by the IPC system, and with your particular application's needs.
		Refer to the AT&T System V Interface Definition (SVID) and Sun's UNIX Inter- face Reference Manual for a detailed description of the IPC system interface. But note that there are now two separate IPC subsystems – the one from 4.2 BSD involving sockets, and the one from System V discussed here.
7.2.	Why Reconfigure IPC Parameters?	The Sun Operating System, as shipped, is configured to support a modest level of IPC activity. Applications that require more IPC resources than are provided in the distributed system must be run with reconfigured kernels.
		Note: in general, Sun recommends that all system kernels be reconfigured in order to reduce the base-level memory requirements. Instructions on doing this may be found in the manual <i>Installing UNIX On The Sun Workstation</i> . The following paragraphs assume a working knowledge of the system configuration procedure.
		IPC parameters may be tuned by editing the system configuration file /usr/sys/conf/SYSTEM_NAME and rebuilding the kernel. In order to adjust the default setting of a particular parameter, insert a line of the following form into the configuration file:
		options OPTION_NAME = OPTION_VALUE
		Default values are assumed for all unspecified parameters. Note: do not change the options lines that refer to the IPC subsystems unless you wish to disable the entire subsystem.



	Users of System V may note that there is not an exact correspondence between Sun's tunable parameters and those found in the AT&T System V release. This is because several implementation algorithms have been changed, rendering some of the parameters meaningless. In particular, certain static structures in System V are allocated dynamically by the Sun kernel, obviating the need for configurable limits. In future Sun releases, there are likely to be even fewer tun- able parameters. It should be noted that although some parameters have been omitted, there are no semantic differences in the IPC system call operation.
	For the remaining tunable parameters, reasonable values may be estimated using information about the application programs' IPC usage. The following sections specify the default values and attempt to give tuning guidelines. It is generally a good idea to write application programs that recover gracefully from resource allocation failures, so that system configuration requirements surface early in the development cycle. Applications that require large amounts of IPC resources are often poorly designed and should be carefully reviewed before making drastic increases in the IPC parameters. ¹
7.3. IPC Message Parameters	These parameters control system characteristics associated with inter-process message passing.
MSGPOOL	MSGPOOL defines the size (in kilobytes) of the kernel message memory pool. All queued IPC messages are stored in this pool. The behavior of the $msgsnd(2)$ system call when the message pool is full depends on the value of the $msgflg$ argument; see $msgop(2)$. Attempts to queue messages larger than the message pool return EINVAL.
	The IPC message pool is allocated at system initialization and is never made available for other uses. Thus, tuning the MSGPOOL parameter involves a trade- off between the performance of processes that depend upon a high level of mes- sage activity, and the degradation of overall system performance due to wasted memory. This parameter may not exceed 255.
	options MSGPOOL=8
MSGMNB	MSGMNB defines the maximum number of message bytes that may be queued on any particular message queue. Attempts to queue messages that would exceed this limit either sleep or return EAGAIN; see <i>msgop</i> (2). MSGMNB is used as a default value for msg_qbytes when message queues are created; this limit may be lowered by any process but only the super-user may raise the limits on a par- ticular message queue; see the <i>msgctl</i> (2) option named IPC_SET.
	options MSGMNB=2048

¹ The total amount of memory available for user processes may be estimated using the vmstat(8) program.



MSGMNI	MSGMNI defines the maximum number of uniquely identifiable message queues that may exist simultaneously. Attempts to create more than MSGMNI message queues return ENOSPC; see <i>msgget</i> (2). Each increment of MSGMNI reserves 49 bytes of kernel memory.				
	options MSGMNI=50				
MSGTQL	MSGTQL defines the total number of undelivered messages that may exist at any instant. Attempts to queue more than MSGTQL messages either sleep or return EAGAIN; see <i>msgop</i> (2). Since zero-length messages are allowed, this limit could theoretically be set arbitrarily high. Each increment of MSGTQL reserves 12 bytes.				
	options MSGTQL=50				
7.4. IPC Semaphore Parameters	These parameters control system characteristics associated with inter-process semaphores.				
SEMMNI	SEMMNI defines the maximum number of uniquely identifiable semaphore clus- ters that may exist simultaneously. Attempts to create more than SEMMNI sema- phore clusters return ENOSPC; see <i>semget</i> (2). Although SEMMNI may be set arbitrarily high, there is no reason to set it to be larger than SEMMNS. Each increment of SEMMNI reserves 32 bytes of kernel memory.				
	options SEMMNI=10				
SEMMNS	SEMMNS defines the maximum number of semaphores in the system. Attempts to create semaphore clusters when there are not enough semaphores available result in an ENOSPC error; see <i>semget</i> (2). Attempts to create semaphore clusters with more than SEMMNS semaphores return EINVAL. Each increment of SEMMNS reserves 8 bytes.				
	options SEMMNS=60				
SEMUME	SEMUME defines the maximum number of semaphores (per process) that may simultaneously have non-zero adjust-on-exit values. The adjust-on-exit values are manipulated when semaphore operations are requested in conjunction with the SEM_UNDO flag. Attempts to exceed this limit return EINVAL; see <i>semop</i> (2). The value of SEMUME affects the number of bytes allocated for semaphore undo structures (see SEMMNU below). The value of SEMUME must be less than 32768.				
	options SEMUME=10				
SEMMNU	SEMMNU defines the maximum number of processes that may simultaneously be using the IPC SEM_UNDO feature. Attempts to exceed this limit result in an ENOSPC error; see <i>semop</i> (2). There is no reason to set SEMMNU larger than the maximum number of processes that can run on the system (approximately 16*maxusers, where maxusers is configurable, defaulting to 4). Therefore,				



SEMMNU need not exceed 64, under normal circumstances. Each increment of SEMMNU allocates 14+ (8*SEMUME) bytes.

7.5. IPC Shared Memory Parameters These parameters control system characteristics associated with inter-process shared memory.

SHMPOOL

SHMPOOL defines the total amount of shared memory (in kilobytes) that may be in use in the system at any given time. Attempts to exceed this limit result in an ENOSPC error. In the current implementation, shared memory is allocated in non-paging memory, and can lead to system lockup if indiscriminately allocated. This restriction will be removed in a future Sun release. SHMPOOL is specified in kilobytes, but is rounded up to the page size of the target machine (2048 bytes on Sun-2, and 8192 bytes on Sun-3).

options SHMPOOL=512

SHMSEG

SHMSEG defines the maximum number of shared memory segments that may be attached to a single task. Attempts to attach to more than SHMSEG segments return EMFILE; see *shmop*(2). Each increment of SHMSEG reserves 4 bytes for each process that can run on the system (approximately 16*maxusers, where maxusers is configurable, defaulting to 4). Therefore, each increment of SHMSEG ordinarily allocates 256 bytes.

options SHMSEG=6

SHMMNI

SHMMNI defines the maximum number of shared memory segments that may simultaneously exist in the system. Attempts to exceed this limit return ENOSPC; see *shmget*(2). Each increment of SHMMNI reserves 42 bytes.

options SHMMNI=100



Cornorate	Headquarters

Sun Microsystems, Inc. 2250 Garcia Avenue Mountain View, CA 94043 415 960-1300 TLX 287815

For U.S. Sales Office locations, call: 800 821-4643 In CA: 800 821-4642 European Headquarters Sun Microsystems Europe, Inc. Sun House 31-41 Pembroke Broadway Camberley Surrey GU15 3XD England 0276 62111 TLX 859017 Australia: 61-2-436-4699 Canada: 416 477-6745 France: (1) 46 30 23 24 Germany: (089) 95094-0 Japan: (03) 221-7021 The Netherlands: 02155 24888 UK: 0276 62111 Europe, Middle East, and Africa, call European Headquarters: 0276 62111

Elsewhere in the world, call Corporate Headquarters: 415 960-1300 Intercontinental Sales

ŗ